Specification Sheet

VHR 150

Heat Recovery Ventilator

Product #: 463854



One of Fantech's most popular HRV for home projects, the VHR 150 is designed for higher static pressure applications. The unit brings a continuous supply of fresh air into a home while exhausting an equal amount of contaminated air. During winter, fresh incoming air is tempered by the heat that is transferred from the outgoing air so you save on energy costs, while during summer, the incoming air is precooled if the house is equipped with an air cooling system. The VHR 150 is equipped with automatic defrost mechanisms so you can use your HRV all year long.

Features

- 6" (152mm) oval duct connections with integrated airflow measurement
- Compact design, only 23.75" (603 mm) wide
- Fans with backward curved RadiCAL blade
- Electrostatic filters (washable)
- Aluminum heat recovery core
- Removable screw terminal for easy connection
- Easy Core Guide Channels For Removing Core
- Only weighs 44 lbs (19.90Kg)

Optional Controls

• ECO-Touch^{IAQ} – Programmable Touch Screen Wall Control

• ECO-Feel — Automatic IAQ Control

• EDF7 – Electronic multi-function dehumidistat

• EDF1 — Multi-function control

• RTS-W - Wireless 20/40/60 minute timer

• RTS5 - 20/40/60 minute over-ride

RTS2 – 20 minute over-ride
MDEH1 – Dehumidistat

Specifications

Duct size – 6" (152 mm) oval

Voltage/Phase – 120/1
Power rated – 163 W
Amp – 1.6 A

• Average airflow - 138 cfm (45 L/s)

@ 0.4" P_s (100Pa)



Fans

Two (2) factory-balanced fans with backward curved blades. Motors come with permanently lubricated, sealed ball-bearings to guarantee long life and maintenance-free operation.

Heat Recovery Core

Aluminum heat recovery core covered by a limited lifetime warranty. Core dimensions are $9" \times 9"$ (229 x 229 mm) with a 15" (381 mm) depth. Our heat exchangers are designed and manufactured to withstand extreme temperature variations.

Defrost

A preset defrost sequence is activated at an outdoor air temperature of 23°F (-5°C) and lower. During the defrost sequence, the supply blower shuts down & the exhaust blower switches into high speed to maximize the effectiveness of the defrost strategy. The unit then returns to normal operation, and continues cycle.

Serviceability

Core, filters, fans, drain pan and electrical panel can be accessed easily from the access panel. Core conveniently slides out with only 17" (432 mm) clearance.

Case

22 gauge galvanized steel cabinet with a pre-painted steel corrosion resistant door.

Insulation

Cabinet is fully insulated with 1" (25 mm) foil-face high density expanded polystyrene.

Filters

Two (2) washable electrostatic panel type air filters 8.5" (216mm) x 15" (380 mm) x 0.125" (3mm).

Controls

External three (3) position (Low/Stand By/Medium) rocker switch that will offer continuous ventilation. Fantech offers a variety of external controls. (see controls)

Installation

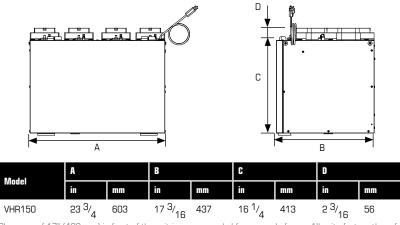
Unit is typically hung by using installation kit supplied with unit. Mounting bolts provided on top four (4) corners of unit.

Warranty

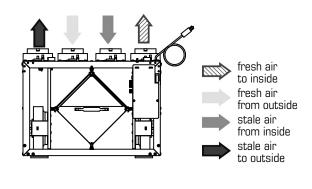
Limited lifetime on aluminum core, 7 year on motors, and 5 year on parts.



Dimensions & Airflow








Ventilation Performance

| in.wg. (Pa) | 0.2 (50) | 0.3 (75) | 0.4 (100) | 0.5 (125) | 0.6 (150) | 0.7 (175) | 0.8 (200) | 0.9 (225) | 1.0 (250) |
|-----------------------|-----------|-----------|-----------|-----------|-----------|-----------|-----------|-----------|-----------|
| | cfm (L/s) |
| Net supply airflow | 159 (75) | 148 (70) | 138 (65) | 129 (61) | 119 (56) | 110 (52) | 100 (47) | 89 (42) | 76 (36) |
| Gross supply airflow | 159 (75) | 148 (70) | 138 (65) | 129 (61) | 119 (56) | 110 (52) | 100 (47) | 89 (42) | 76 (36) |
| Gross exhaust airflow | 174 (82) | 161 (76) | 150 (71) | 138 (65) | 125 (59) | 112 (53) | 100 (47) | 85 (40) | 72 (34) |



Energy performance

| | Supply tempe | Supply temperature | | Net airflow | | Sensible recovery efficiency | Adjusted Sensible recovery efficiency | Latent recovery/moisture transfer | |
|---------|--------------|--------------------|-----|-------------|-----|------------------------------|---------------------------------------|--------------------------------------|--|
| | °F | °C | cfm | L/s | W | % | % | % | |
| Heating | 32 | 0 | 85 | 40 | 69 | 65 | 70 | 0.00 | |
| | 32 | 0 | 117 | 55 | 108 | 62 | 68 | 0.01 | |
| | 32 | 0 | 153 | 72 | 163 | 60 | 67 | 0.00 | |
| | -13 | -25 | 87 | 41 | 71 | 57 | 59 | 0.01 | |

Requirements and standards

- Complies with the UL 1812 requirements regulating the construction and installation of Heat Recovery Ventilators
- Complies with the CSA C22.2 no. 113 Standard applicable to ventilators
- Complies with the CSA F326 requirements regulating the installation of Heat Recovery Ventilators
- Technical data was obtained from published results of test relating to CSA C439 Standards
- HVI certified

Contacts

| Submitted by: | | Date: |
|---------------|--------|-------------|
| Quantity: | Model: | Project #: |
| Comments: | | |
| Location: | | |
| Architect: | | |
| Engineer: | | Contractor: |

Distributed by:



United States 10048 Industrial Blvd. • Lenexa, KS 66215 • 1.800.747.1762 • www.fantech.net Canada 50 Kanalflakt Way • Bouctouche, NB E4S 3M5 • 1.800.565.3548 • www.fantech.net



^{** -} Balancing Range : 90 cfm (42 L/s) to 170 cfm (80 L/s)

⁻ If a balanced flow outside the above range is required, please revisit our product offerings to ensure a properly sized unit is selected